



UPMC Procirca Adult ECMO Training Course

We welcome you to Pittsburgh for our adult ECMO training course. This document will provide an agenda for the course. All learning objectives for the didactic and simulation portions of the course are included herein. We hope you have a great time and a fulfilling learning experience. Please let us know if there is anything we can do to help while you are here.

-Raj Ramanan & Keri Hickman

Course Directors



Raj Ramanan MD

Medical Director,
ECMO




Keri Hickman MD

Director, ECMO

Management

Course Faculty



Pete Arlia CCP
Director, Perfusion
Services, UPMC
Presbyterian




Alexandra Bartow MSN, MBA Director, Clinical/Quality Documentation



CCP
Lead Perfusionist,
Education

Brandon D'Aloiso



Tyler Eadie CCPLead Perfusionist,
Simulation



Veronica Garvia MD

Critical Care
Medicine, UPMC
Presbyterian



Frank Guyette MD

Medical Director, Stat
Medevac




David Kaczorowski MD Surgical Director, ECMO, UPMC Presbyterian



Tim Kaselitz MD
Critical Care
Medicine, UPMC
Presbyterian



Michael Lazar MD
Cardiac Surgery,
UPMC Williamsport



Holt Murray MD

Medical Director,
CTICU, UPMC
Presbyterian



Amber Palmer CCP Lead Perfusionist, Simulation



PharmD

Cardiac, Transplant, and Critical Care
Pharmacist

Ryan Rivosecchi



Pablo Sanchez MD, PhD

Surgical Director, ECMO, UPMC
Presbyterian

ELSO Adjudicator



Elizabeth Moore

Elizabeth Moore is the Associate Director of Clinical Operations at the University of Iowa Heart and Vascular Center in Iowa City, Iowa. She began caring for pediatric ECMO patients in 2002 and was part of the team when the University of Iowa expanded their program to include the adult population in 2006. Elizabeth has served in various leadership roles in the ECMO program from 2008-present, including ECMO Program Director.

In May of 2020, Elizabeth accepted the position of Global Education Director for the Extracorporeal Life Support Organization (ELSO). She currently serves as a member of the ELSOed Taskforce, focusing on standardizing ECMO education internationally. Her work within the ELSO has spanned over a decade with a focused mission to advance ECMO education globally.

We gratefully acknowledge the following exhibitors for their participation in this activity:

ABBOTT LABORATORIES

ABIOMED, A JOHNSON AND JOHNSON COMPANY

GETINGE

INVOSURG INC.

LIVANOVA ACS

MEDTRONIC INVOS

SPECTRUM MEDICAL

Accreditation and credit designation statement:

In support of improving patient care, the University of Pittsburgh is jointly accredited by the Accreditation Council for Continuing Medical Education (ACCME), the Accreditation Council for Pharmacy Education (ACPE), and the American Nurses Credentialing Center (ANCC), to provide continuing education for the health care team.

Physician (CME)

The University of Pittsburgh designates this live activity for a maximum of 27 AMA PRA Category 1 $Credits^{TM}$. Physicians should claim only the credit commensurate with the extent of their participation in the activity.

Other health care professionals will receive a certificate of attendance confirming the number of contact hours commensurate with the extent of participation in this activity.

All individuals in a position to control the content of this education activity have disclosed all financial relationships with any companies whose primary business is producing, marketing, selling, re-selling, or distributing healthcare products used by or on patients.

All of the relevant financial relationships for the individuals listed below have been mitigated:

- David Kaczorowski, MD has a relationship with Abiomed as a consultant.
- David Kaczorowski, MD has a relationship with Medtronic as a CE Speakers' Bureau.
- David Kaczorowski, MD has a relationship with Abiomed as a CE Speakers' Bureau.
- David Kaczorowski, MD has IP holdings with ECMOTEK, LLC.

No other members of the planning committee, speakers, presenters, authors, content reviewers and/or anyone else in a position to control the content of this education activity have relevant financial relationships with any companies whose primary business is producing, marketing, selling, re-selling, or distributing healthcare products used by or on patients.

DAY 1 (WEDNESDAY, OCTOBER 25, 2023):

7:00-8:00 a.m. Registration and Breakfast

8:00-8:30 a.m. Welcome and Overview Keri Hickman, CCP

ECMO OVERVIEW

Different modes of ECMO support Global trends in ECMO utilization

8:30-9:00 a.m. Past to Present: History and Recent Evidence Holt Murray, MD

HISTORY OF ECMO

List the key milestones in the development of ECMO Describe the evolution of the Extracorporeal Life Support Organization

HISTORICAL STUDIES

List the historical ECMO studies and their limitations

RECENT EVIDENCE FOR VV ECMO

Interpret results and limitations of the main cohort studies on VV ECMO Interpret results and limitations of the CESAR and the EOLIA trials

RECENT EVIDENCE FOR VA ECMO

Interpret results and limitations of the main cohort studies on VA ECMO Interpret results of studies/trials comparing temporary VADs to VA ECMO

9:00-09:30 a.m. Circuit Components Brandon D'Aloiso, CCP

CIRCUIT OVERVIEW

Define the main components of an ECMO circuit List circuit monitoring tools

CANNULAS & TUBING

Describe the differences in ECMO cannula design List the considerations for selecting the appropriate ECMO cannula

PUMP

Describe the requirements of a blood pump used in ECMO Explain the physics and working principles of a centrifugal pump

MEMBRANE LUNG & BLENDER

Describe the structure and function of the membrane lung Describe the function of the blender

PRESSURE MONITORING

List the different pressure zones in an ECMO circuit Discuss the utility of monitoring drainage pressure

OTHER CIRCUIT COMPONENTS

Describe the utility of the flowmeter Describe the function of the heater Describe the utility of circuit clamps

9:30-10:00 a.m. Configurations & Cannulations Pablo Sanchez, MD

CANNULATION

List the differences between percutaneous and open cannulation Outline the process of percutaneous cannulation Discuss the role of ultrasound in cannulation

VV ECMO CONFIGURATIONS

List the different configurational options for VV ECMO Review the benefits and limitations of specific configurations

VA ECMO CONFIGURATIONS

List the different configurational options for VA ECMO Review benefits and limitations of specific configurations

CANNULATION COMPLICATIONS

Identify complications of ECMO cannulation

Describe steps to prevent, recognize, and treat complications

10:00-10:15 a.m. Break

10:15-10:45 a.m. ECMO Physiology Raj Ramanan, MD

OXYGEN DELIVERY & UPTAKE

Describe the normal physiology of oxygen delivery and uptake

GAS TRANSFER IN MEMBRANE LUNG

Describe the key determinants of oxygen uptake in the membrane lung Describe the key determinants of carbon dioxide removal in the membrane lung

HEMODYNAMIC MONITORING OF VV

List the hemodynamic changes that accompany VV ECMO Describe the changes in hemodynamic monitoring on VV ECMO

HEMODYNAMIC MONITORING OF VA

Discuss the hemodynamic changes that accompany VA ECMO Describe the changes in hemodynamic monitoring on VA ECMO

10:45-11:15 a.m. Anticoagulation Ryan Rivosecchi, PharmD

ANTICOAGULATION

List anticoagulation strategies on ECMO Discuss anticoagulation monitoring on ECMO

11:15-11:45 a.m. Daily Management for the ECMO Specialist Keri Hickman, CCP

RENAL REPLACEMENT THERAPY

Identify the benefits and limitations of administering RRT via a dialysis catheter Identify the benefits and limitations of administering RRT via the ECMO circuit

INTRAHOSPITAL TRANSPORT

Identify considerations and logistics for intrahospital transport

11:45am – 12:45 p.m. Lunch

12:45-1:00 p.m. Introduction to Simulation Keri Hickman, CCP

1:00-5:15 p.m. Simulations

Instructors: Raj Ramanan, Veronica Garvia-Bianchini, Timothy Kaselitz, Keri Hickman, Brandon D'Aloiso, Peter Arlia, Amber Palmer, Tyler Eadie

5:15 p.m. Adjournment Day One

DAY 2 (THURSDAY, OCTOBER 26):

7:00-8:00 a.m. Breakfast

8:00-8:30 a.m. Respiratory Failure Timothy Kaselitz, MD

Provide an overview of respiratory failure List standard management strategies for respiratory failure Discuss the rationale of VV ECMO in respiratory failure

8:30-9:00 a.m. Patient Selection for VV ECMO Raj Ramanan, MD

List the indications and contraindications for VV ECMO support

9:00-9:15 a.m. Break

9:15-9:45 a.m. Management of VV ECMO Raj Ramanan, MD

INTIATION OF VV ECMO

Describe the steps in initiating a patient onto VV ECMO

VV ECMO MAINTENANCE

Describe titration of blood flow and gas flow to achieve adequate support on VV ECMO Describe the concept of native lung rest

WEANING VV ECMO

Describe the process of weaning VV ECMO support List exit strategies for the VV ECMO patient

9:45-10:15 a.m. VV ECMO Case Vignettes Raj Ramanan, MD

DRAINAGE INSUFFIENCY

Define and diagnose drainage insufficiency Troubleshoot drainage insufficiency

RETURN OBSTRUCTION

Define return obstruction and identify its causes Diagnose and manage return obstruction

RECIRCULATION

Define and identify recirculation Troubleshoot recirculation

10:15-10:30 a.m. Break

10:30-11:00 a.m. Circuit Complications Peter Arlia, CCP

(MECHANICAL) COMPLICATIONS OVERVIEW PUMP FAILURE

Define pump failure

Describe how to identify and manage pump failure

MEMBRANE LUNG DYSFUNCTION

Define membrane lung dysfunction

Describe how to diagnose and manage membrane lung dysfunction

AIR EMBOLISM

Define air embolism and its determinants

Define strategies to prevent air embolism

Describe how to detect and manage air embolism

Page | 7

CIRCUIT DISRUPTION

Identify determinants of circuit disruption Recognize early signs of circuit disruption Manage circuit disruption

ACCIDENTAL DECANNULATION

Manage an accidental decannulation

COMING OFF ECMO EMERGENTLY

List the indications for coming off ECMO emergently List the steps required to come off and back on ECMO emergently

11:00am - Noon Lunch

Noon – 4:15 p.m. Simulations

Instructors: Raj Ramanan, Veronica Garvia-Bianchini, Timothy Kaselitz, Keri Hickman, Brandon D'Aloiso, Peter Arlia, Amber Palmer, Tyler Eadie

4:15 p.m. Adjournment Day Two

5:30-7:30 p.m. Vendor Meet & Greet

DAY 3 (FRIDAY, OCTOBER 27):

7:00-8:00 a.m. Breakfast

8:00-8:30 a.m. Cardiac Failure David Kaczorowski, MD

Provide an overview of cardiac failure List standard management strategies for cardiac failure Discuss the rationale of VA ECMO in cardiac failure

8:30-9:00 a.m. Patient Selection for VA ECMO Michael Lazar, MD

List the indications and contraindications for VA ECMO support

9:00-9:15 a.m. Break

9:15-9:45 a.m. Management of VA ECMO David Kaczorowski, MD

INITIATION OF VA ECMO

Describe the steps for initiating a patient

VA ECMO MAINTENANCE

Describe vasopressor use and blood flow titration for cardiovascular support

Describe the concept of native heart rest

Describe ventilator management and blood and gas flow titration for pulmonary support

WEANING VA ECMO

Describe the process of weaning VA ECMO support List exit strategies for the VA ECMO patient

9:45-10:15 a.m. VA ECMO Case Vignettes Raj Ramanan, MD

LV DISTENTION

Describe the mechanism of LV distention List strategies to unload the left ventricle

DIFFERENTIAL OXYGENATION

Define and identify differential oxygenation Troubleshoot differential oxygenation

10:15-10:30 a.m. Break

10:30-11:00 a.m. ECPR David Kaczorowski, MD

Describe ECPR

Interpret results and limitations of the major clinical trials on ECPR Patient selection with emphasis on inclusion and exclusion criteria Logistics of establishing and maintaining an ECPR program

11:00 a.m. – Noon Lunch

Noon – 4:15 p.m. Simulations

Instructors: Raj Ramanan, Veronica Garvia-Bianchini, Timothy Kaselitz, Keri Hickman, Brandon D'Aloiso, Peter Arlia, Amber Palmer, Tyler Eadie

4:15 p.m. Adjournment Day Three

DAY 4 (SATURDAY, OCTOBER 28):

7:00-8:00 a.m. Breakfast

8:00-8:30 a.m. Daily Management for the ECMO Physician Timothy Kaselitz, MD

SEDATION

Identify the role of sedation during ECMO support Discuss the paradigm shift towards awake ECMO

PROCEDURES

Discuss considerations for procedures on the ECMO patient

PHYSIOTHERAPY

Describe the rationale for physiotherapy during ECMO Identify appropriate candidates for physiotherapy on ECMO

8:30-9:00 a.m. Patient Complications Veronica Garvia, MD

(MEDICAL) COMPLICATIONS OVERVIEW NEUROLOGICAL COMPLICATIONS

List the etiology and risk factors for neurological complications Discuss the management of ischemic and hemorrhagic strokes

BLEEDING

List the etiology of bleeding
Discuss the management of bleeding

THROMBOSIS

List the etiology of thrombosis

Discuss the management of thrombosis

HEMOLYSIS

Understand the etiology and risk factors of hemolysis on ECMO Discuss how to prevent and manage hemolysis

LIMB ISCHEMIA

List the risk factors for developing limb ischemia on VA ECMO Describe how to monitor limb perfusion Discuss the prevention and management of limb ischemia

CARDIAC ARREST DURING ECMO

Discuss the management of cardiac arrest on VV ECMO Discuss the management of cardiac arrest on VA ECMO

9:00-9:15 a.m. Break

9:15-9:35 a.m. Inter-Hospital Transport Frank Guyette, MD

INTERHOSPITAL TRANSPORT

Identify considerations and logistics for interhospital transport

9:35-9:55 a.m. Coding & Billing for the ECMO Provider Alexandrea Bartow, MBA, MSN

Describe rationale for accurate documentation

Describe process of coding & billing Quality assurance

9:55-10:15 a.m. Former ECMO Patient Testimonials

10:15-10:30 a.m. Break

10:30 a.m. – 1:30 p.m. Simulations: Comprehensive Sim/LUNCH Instructors: Raj Ramanan, Veronica Garvia-Bianchini, Timothy Kaselitz, Keri Hickman, Brandon D'Aloiso, Peter Arlia, Amber Palmer, Tyler Eadie

1:30-2:00 p.m. Q&A With Faculty Moderator: Raj Ramanan

2:00 p.m. Course Adjournment

The information presented at this program represents the views and opinions of the individual presenters, and does not constitute the opinion or endorsement of, or promotion by, the UPMC Center for Continuing Education in the Health Sciences, UPMC / University of Pittsburgh Medical Center or Affiliates and University of Pittsburgh School of Medicine. Reasonable efforts have been taken intending for educational subject matter to be presented in a balanced, unbiased fashion and in compliance with regulatory requirements. However, each program attendee must always use his/her own personal and professional judgment when considering further application of this information, particularly as it may relate to patient diagnostic or treatment decisions including, without limitation, FDA-approved uses and any off-label uses.

